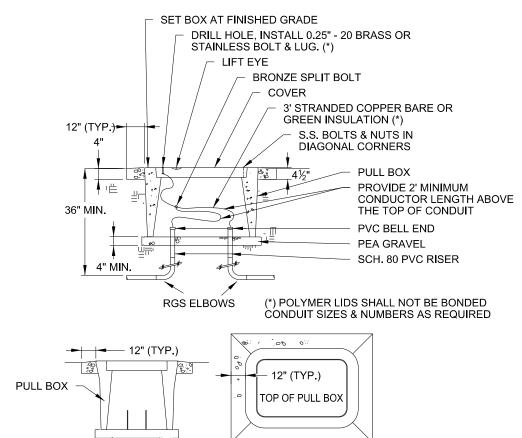
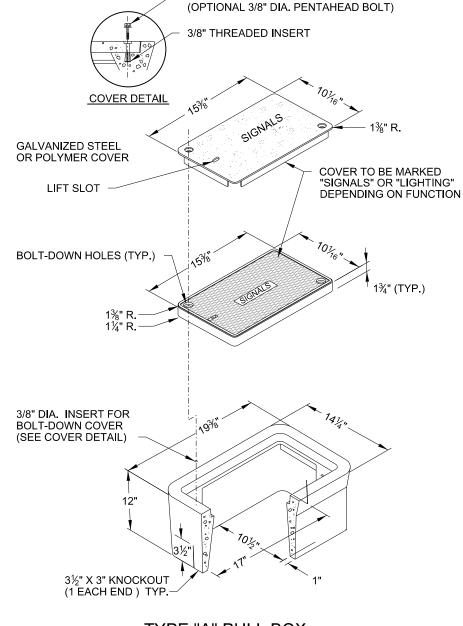


CONDUIT SIZES & NUMBERS AS REQUIRED (*) POLYMER LIDS SHALL NOT BE BONDED

SIDEWALK PULL-BOX TYPICAL INSTALLATION

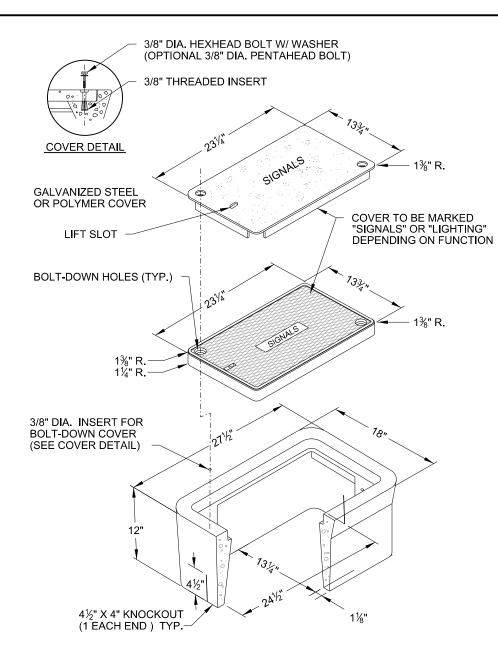


TOP VIEW



3/8" DIA. HEXHEAD BOLT W/ WASHER

TYPE "A" PULL BOX



TYPE "B" PULL BOX

The selection and use of this Standard Drawing, while designed in accordance with generally accepted engineering principles and practices, is the sole responsibility of the user.

☎

PORTLAND BUREAU OF TRANSPORTATION

/oursen

City Engineer

Standard Drawing Title

PULL BOX TYPE A & B **DETAILS**

All material and workmanship shall be in accordance with the City of Portland Standard Construction Specifications.

Effective Date: 11-05-2019 Calc. Book No.:

Std. Drg. Report Date: 11-03-2017

P-632

Standard Drawing No.

NOT TO SCALE

PULL-BOX OUTSIDE OF SIDEWALK TYPICAL INSTALLATION

SIDE VIEW