

working for clean rivers

The Bureau of Environmental Services works with Portland residents and businesses to protect water quality, public health, and the environment through wastewater collection and treatment, sewer construction and maintenance, stormwater management, and stream and watershed restoration.

Green Street Stewards SUGGESTED PLANT GUIDE

Options for adding plants to a green street facility



ENVIRONMENTAL SERVICES CITY OF PORTLAND

working for clean rivers

UPDATED—NOVEMBER 2017

THE CITY HAS AMENDED THE POLICY governing green streets to allow trained, registered and active Green Street Stewards (GSS) to add perennial plants from an approved list to facilities under their stewardship. Additional plants and planting activities must be coordinated with and pre-approved by the acting Green Street Steward Coordinator. A reference guide has been developed for use when considering the addition of plants.

PLEASE NOTE: Any plant added to a stormwater facility MUST be approved through the process listed in the Green Street Steward Maintenance Guide (**www.portlandoregon.gov/bes/StewardResources**), regardless of whether the species/cultivar is listed in this guide, and all establishment care and maintenance of any added plants will be the responsibility of the steward.

Additionally, please note that this list is suggestive, rather than prescriptive. Not all plants have been field tested under green street facility conditions; however, the plants in this list have been selected for inclusion based on their adaptability to periodic inundation and/or extreme drought. Other species of perennial plants may be allowed with City approval.

Please submit a proposed planting list for your facility to **Svetlana.Pell@portlandoregon.gov** using the format provided in the GSS Maintenance Guide (**www.portlandoregon.gov/bes/article/319879**).

Happy planting!

Green Street Stewards: Suggested Plant Guide

AVENS	1
BARRETT'S PENSTEMON	2
BLANKET FLOWER	3
CALIFORNIA FUCHSIA	4
CAMAS	5
CASCADE'S PENSTEMON	6
CATMINT	7
CHECKERMALLOW	8
COMMON YARROW	9
CREEPING RASPBERRY	10
DAFFODIL	11
DOUGLAS IRIS	12
FESCUE	13
FLEABANE	14

HEUCHERA, ALUM ROOT	15
KINNICKINNICK	16
LILY TURF	17
NODDING ONION	18
OREGON SUNSHINE	19
RICHARDSON'S PENSTEMON	20
SCOTCH BLUEBELL	21
SEDGE	22
SEDUM	23
SELF HEAL	24
SHOWY MILKWEED	25
TICKSEED	26
WOODLAND SAGE	27

PLANT TYPES

Herbaceous: Plants that do not have woody stems. They die back in the winter and have underground parts (roots or bulbs) that survive and grow back the next season.

Evergreen: Plants that keep their leaves year-round.

Semi-Evergreen: Depending on the winter, semi-evergreen plants may shed their foliage during part of the winter, rejuvenating fast in the spring.

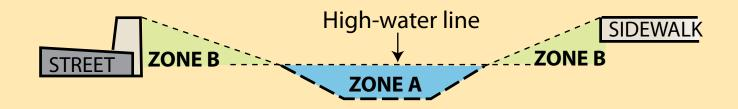
Northwest Native: Plants native to our area, so they are adapted to the climate and naturally resistant to native pests and diseases.

Bulb: Plants that grow from a fleshy, often enlarged, underground or ground-level storage organ. These plants generally go dormant and lose their leaves for part of the year, but will return when favorable conditions return (usually in Spring or Summer)

Green Street Zone (GS Zone)—

Zone A is the bottom of the swale. This area has moist to wet soils. Plants located in Zone A must tolerate mild inundation.

Zone B includes the side slopes from the designated high water line of the swale up to the edge (street or sidewalk). This area typically has dry to moist soil



AVENS

Geum

HERBACEOUS | EVERGREEN | GS ZONE B



VARIETIES	SIZE	FLOWER COLOR
Blazing Sunset	12 x 12 in.	scarlet red
Double Bloody Mary	24 x 24 in.	scarlet red
Large-leaved	12 x 15 in.	yellow
Mango Lassi	12 x 12 in.	mango orange
Pumpkin	12 x 12 in.	pumpkin orange





BARRETT'S PENSTEMON

Penstemon barrettiae



BLANKET FLOWER

Gaillardia x grandiflora HERBACEOUS | GS ZONE B



VARIETIES	SIZE	FLOWER COLOR
Goblin	12-15 in.	deep red flowers bordered in yellow
Scarlet Halo	12-24 in.	red with yellow
Mesa Peach	12-30 in.	yellow





PREVIOUS

PLANT

CALIFORNIA FUCHSIA


Zauschneria spp. HERBACEOUS | GS ZONE B





Camassia

BULBS | GS ZONES A



CASCADE'S PENSTEMON

Penstemon serrulatus





Nepeta racemosa

HERBACEOUS | GS ZONE B



CHECKERMALLOW

Sidalcea malviflora & Sidalcea oregana HERBACEOUS | NORTHWEST NATIVE | GS ZONE B



COMMON YARROW

Achillea millefolium

HERBACEOUS | NORTHWEST NATIVE | GS ZONE B

	VARI
	Apri
	Моо
	Terra
	Star West
	NY C
	a sea
A REAL PARTY AND A REAL	
	"E
	-
	174
	100
	C.C.S.
	1.5
	Contraction of
	6.4.6
	97.
	Red
Common Yarrow	

VARIETIES	SIZE	FLOWER COLOR
Apricot Delight	12 x 30 in.	pink
Moonshine	12 x 30 in.	yellow
Terracotta	12 x 30 in.	pale orange-yellow





PLANT

CREEPING RASPBERRY

Rubus pentalobus

HERBACIOUS | EVERGREEN | GS ZONE B



VARIETIES	SIZE	FLOWER COLOR
Creeping Raspberry	6 x 12 in. per year	inconspicuous
Emerald Carpet	6 x 12 in. per year	inconspicuous





PREVIOUS

PLANT

DAFFODIL

Narcissus species

BULBS | GS ZONES A & B



DOUGLAS IRIS

Iris douglasiana

HERBACEOUS | EVERGREEN | NORTHWEST NATIVE | GS ZONES A & B



FESCUE

Festuca californica, Festuca glauca, Festuca idahoensis, Festuca idahoensis ssp. roemeri

SEDGES & GRASSES | EVERGREEN | GS ZONE B



VARIETIES	SIZE
California Fescue	24 x 24 in.
Blue Fescue	12 x 12 in.
Idaho Fescue or Blue Bunchgrass	12 x 12 in.
Roemer's Fescue	24 x 12 in.






13

PREVIOUS PLANT

FLEABANE

Erigeron glaucus, Erigeron speciosus

HERBACEOUS | EVERGREEN | NORTHWEST NATIVE | GS ZONE B



HEUCHERA, ALUM ROOT

Heuchera

HERBACEOUS | EVERGREEN & SEMI-EVERGREEN | GS ZONE B | SHADE



VARIETIES	SIZE	LEAVES / FLOWER
Heuchera	24 x 24 in.	green / white
Apple Crisp	12 x 12 in.	green / white
Bronze Wave	12 x 12 in.	bronze-green / white
Cajun Fire	12 x 12 in.	red-purple / white
Color Dream	12 x 12 in.	silver / white
Caramel	12 x 12 in.	peach / white
Steel City	12 x 12 in.	blue-green / pink





PREVIOUS

PLANT

KINNICKINNICK

Arctostaphylos uva-ursi

HERBACEOUS | EVERGREEN | NORTHWEST NATIVE | GS ZONE B



VARIETIES	SIZE	FLOWER COLOR
Emerald Carpet	12 x 24 in.	
Massachusetts	12 x 24 in	light pink
Vancouver Jade	12 x 24 in	pink





PLANT

LILY TURF

Liriope muscari

HERBACEOUS | EVERGREEN | GS ZONE B



VARIETIES	SIZE	FLOWER COLOR
Lily Turf	12 x 15 in.	lavender to purple
Big Blue	15 x 15 in.	purple
Variegated	15 x 15 in.	purple





NEXT PLANT

PREVIOUS PLANT

NODDING ONION

Allium cernuum

BULBS | NORTHWEST NATIVE | GS ZONE B




OREGON SUNSHINE

Eriophyllum lanatum



RICHARDSON'S PENSTEMON

Penstemon richardsonii



SCOTCH BLUEBELL

Campanula rotundifolia



SEDGE

Carex glauca (syn. Carex flacca), Carex morrowii 'lce Dance'


SEDGES & GRASSES | EVERGREEN | GS ZONE B



SEDUM

Sedum

HERBACIOUS | EVERGREEN | GS ZONE B



SELF HEAL

Prunella laciniata and Prunella vulgaris HERBACIOUS | NORTHWEST NATIVE | GS ZONE B



VARIETIES	SIZE	FLOWER COLOR
Lace-leaf	12 x 12 in.	Purple
Self Heal	12 x 12 in.	Purple



PLANT

24

SHOWY MILKWEED

Asclepias speciosa



TICKSEED

Coreopsis grandiflora HERBACEOUS | GS ZONE B



VARIETIES	SIZE	FLOWER COLOR
Early Sunrise	20 x 18 in.	yellowish-orange
Flying Saucers	18 x 18 in.	yellowish-orange
Heaven's Gate	24 x 24 in.	bright pink w/rose eye
Jethro Tull	18 x 24 in.	yellow
Red Satin	18 x 18 in.	mahogany red
Sienna Sunset	20 x 24 in.	burnt sienna






PLANT

WOODLAND SAGE

Salvia nemorosa

HERBACIOUS | GS ZONE B



Green Street Stewards: Suggested Plant Guide



GreenStreetStewards@portlandoregon.gov www.portlandoregon.gov/bes/GreenStreetSteward

©City of Portland Bureau of Environmental Services WS 1748 NOVEMBER 2017

